

### Rondalyn<sup>®</sup> Countertop Sink VITREOUS CHINA

#### **BARRIER FREE**

#### **RONDALYN® COUNTERTOP SINK**

- Made from vitreous china
- · Self-rimming with cutout template supplied
- · Front overflow
- Faucet ledge
- O490.011 Faucet holes on 8" (203mm) centers (illustrated)
- **0491.019** Faucet holes on 4" (102mm) centers
- 0490.156 Center hole only

#### **Nominal Dimensions:**

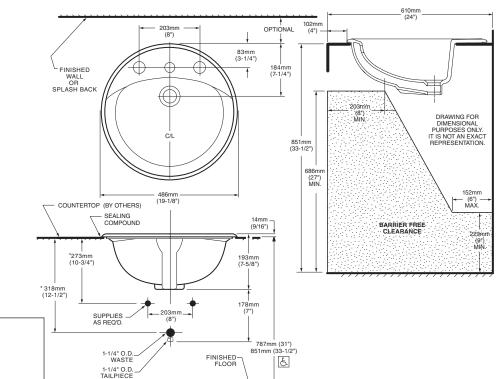
486mm (19-1/8") Round

Bowl sizes: 381mm (15") wide 308mm (12-1/8") front to back 146mm (5-3/4") deep

#### Compliance Certifications -Meets or Exceeds the Following Specifications:

• ASME A112.19.2M for Vitreous China Fixtures

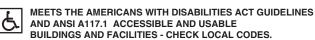




## To Be Specified:

- □ Color: □ White □ Bone □ Linen
- Faucet\*:
- □ Faucet Finish:
- □ Supplies:
- □ 1-1/4" Trap:

\* See faucet section for additional models available



Install lavatory 864mm (34") from finished floor. Lavatory installed 51mm (2") minimum from front edge of countertop provides 686mm (27") knee clearance area.

# SEE REVERSE FOR ADDITIONAL ROUGHING-IN DIMENSIONS

NOTES:

\* DIMENSIONS SHOWN FOR LOCATION OF SUPPLIES AND "P" TRAP ARE SUGGESTED. FOR COUNTERTOP CUTOUT AND INSTALLATION INSTRUCTIONS USE TEMPLATE SUPPLIED WITH SINK. FITTINGS NOT INCLUDED WITH FIXTURE AND MUST BE ORDERED SEPARATELY.

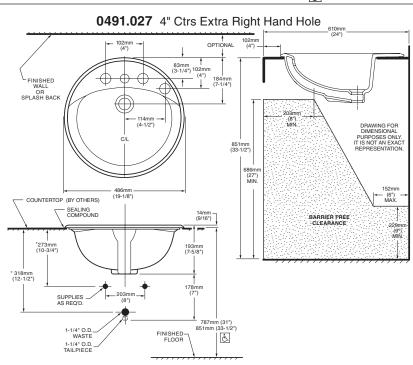
SEALING COMPOUND SUPPLIED BY OTHERS.

**IMPORTANT:** Dimensions of fixtures are nominal and may vary within the range of tolerances established by ANSI Standard A112.19.2. These measurements are subject to change or cancellation. No responsibility is assumed for use of superseded or voided pages.

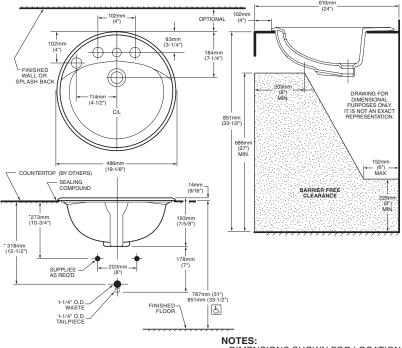
© 2020 AS America Inc.

American Standard

## Rondalyn<sup>®</sup> Countertop Sink VITREOUS CHINA



0491.035 4" Ctrs Extra Left Hand Hole



Ę.

MEETS THE AMERICANS WITH DISABILITIES ACT GUIDELINES AND ANSI A117.1 ACCESSIBLE AND USABLE BUILDINGS AND FACILITIES - CHECK LOCAL CODES.

Install lavatory 864mm (34") from finished floor. Lavatory installed 51mm (2") minimum from front edge of countertop provides 686mm (27") knee clearance area. ACTION OF SUPPLIES AND "P" TRAP ARE SUGGESTED. FOR COUNTERTOP CUTOUT AND INSTALLATION INSTRUCTIONS USE TEMPLATE SUPPLIED WITH SINK. FITTINGS NOT INCLUDED WITH FIXTURE AND MUST BE ORDERED SEPARATELY.

SEALING COMPOUND SUPPLIED BY OTHERS.

**IMPORTANT:** Dimensions of fixtures are nominal and may vary within the range of tolerances established by ANSI Standard A112.19.2. These measurements are subject to change or cancellation. No responsibility is assumed for use of superseded or voided pages.

© 2020 AS America Inc.

## PART OF LIXIL