
# SELECTRONIC® SENSOR OPERATED, CONCEALED URINAL FLUSH VALVE BACK SPUD



# **GENERAL DESCRIPTION:**

Concealed, Sensor Operated Selectronic Flush Valve (Rear Access) for 3/4" back spud urinal.

# **PRODUCT FEATURES:**

- **Pressure Compensation** feature ensures accurate flush volume regardless of inlet water pressure
- Self-Cleaning Piston with integral wiper spring significantly reduces clogging and maintenance
- Selectronic Proximity System with universal sensor provides hygienic, "hands free" operation
- State-of-the-Art Electronics prevent ghost flushing
- Dezincification Resistant brass alloy
- Fully Mechanical Manual Override Button can flush the valve without power
- Fail-Safe: Valve automatically closes upon loss of power or water pressure and does not need to be reset
- Adjustable Sanitary Flush cleans the fixture & maintains the trap seal.
- Stadium Feature: Valve automatically switches to water savings mode during periods of heavy usage
- Chemical Resistant EPDM Seals for extended life
- Adjustable tailpiece for rough-in flexibility
- Can be installed left or right handed
- All exposed parts are chrome-plated

#### INCLUDES:

- 3/4" I.P.S. angle stop with back-flow protection and hand wheel
- 3/4" Sweat solder adapter
- 3/4" Vacuum breaker with spud coupling and flange

### BASE MODEL: (Does Not include Power Supply)

 G06B.301 Base Model, 0.125 gpf/0.5 Lpf REAR ACCESS
Fully mechanical manual override
Vandal-resistant, chrome-plated metal wall plate



- 606B.305 Base Model, 0.5 gpf/1.9 Lpf SAME AS ABOVE
- G06B.310 Base Model, 1.0 gpf/3.8 Lpf SAME AS ABOVE

### **POWER KITS: (Must be Purchased Separately)**

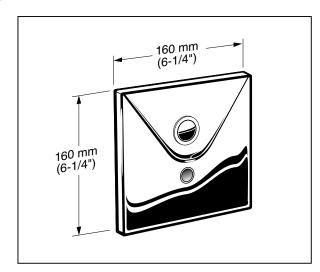
- D PK00.CRP CR-P2 lithium battery and holder
- □ PK00.WRK PWRX<sup>™</sup> 10-Year battery pack and holder
- **PK00.PAC** Plug-In AC transformer and Single AC adapter
- □ **PK00.HAC** Hard-Wired AC transformer, 10' extension cable and Single AC adapter
- □ **PK00.MAC** Multi-AC adapter and 10" extension cable

#### **OPERATING PRESSURE:**

20 psi (flowing) - 80 psi (static)

# FLOW REQUIREMENT:

10 gpm/37.9 L/min





ADA COMPLIANT

# SUGGESTED SPECIFICATION

Electronic, sensor activated flush valve for 3/4" back spud urinal shall feature self-cleaning piston valve with integral wiper spring in refill orifice to prevent clogging. Shall feature a fully mechanical manual override that can flush the valve without power. Shall also feature a dezincification-resistant brass valve body and chrome-plated metal wall plate that includes the sensor and manual override button. Includes angle stop with back-flow protection and hand wheel. Sweat solder adapter and vacuum breaker also included. Must be installed and maintained from the rear.

Flush Valve shall be American Standard Model # 606B.3\_.007.

© 2018 AS America Inc.

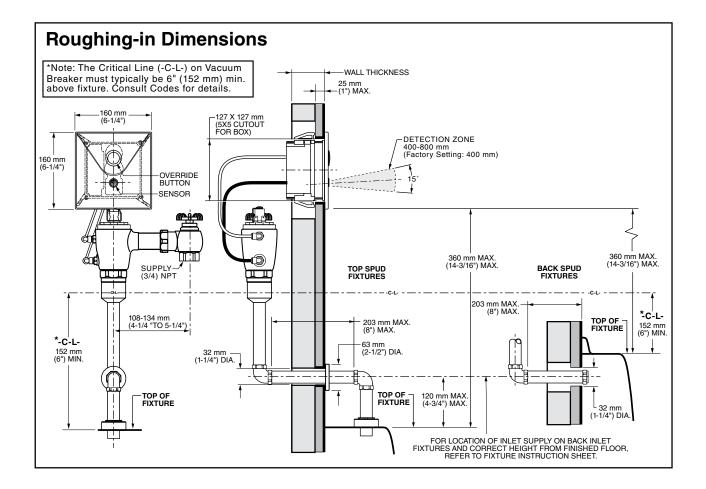
American Standard

# SELECTRONIC<sup>®</sup> SENSOR OPERATED, CONCEALED URINAL FLUSH VALVE BACK SPUD

# LISTINGS:

- ASSE 1037
- ANSI/ASME A112.19.2
- ADA Compliant

**CAUTION:** Use only American Standard supplied transformers and cable sets. Using non-AS supplied cables, or cutting, splicing or modifying any components will void the warranty.



Meets the American Disabilities Act Guidelines and ANSI A117.1 Requirements for accessible and usable building facilities - check local codes

PART OF LIXIL