


Item # 63041

SINGLE THRESHOLD ACRYLIC SHOWER BASE LOW PROFILE

32" x 36" x 4"

4" = threshold height not including tiling flange.



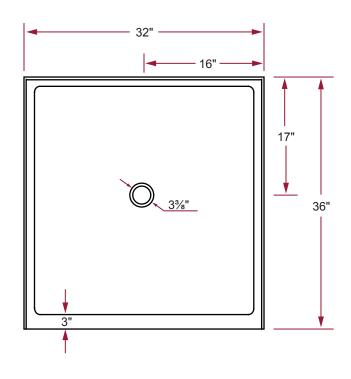
Note: Shower base may not be exactly as pictured.

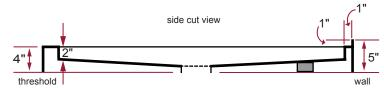
PRODUCT SPECIFICATIONS

- High gloss acrylic backed with fibreglass and reinforced with wood.
- · Leveling feet included.
- · Designed for alcove installations.
- Shower base is trimmed to fit a 32-inch x 36-inch rough opening.
- 1-inch high integral tiling flange.
- · Available in white.
- Standard 3%" shower drain opening.
- Shower drains sold separately:
 - Item # 03001 White
 - Item # 03004 Chrome
 - Item # 03003 Brushed Nickel
- 1 year limited manufacturer's warranty included.

DIMENSIONS

- · Diagrams not to scale.
- All measurements ±½".







This product complies with CSA Standards

In keeping with our policy of continuing product improvement, Acri-Tec Industries Corp. reserves the right to change product specifications without notice.