Updated: September 30, 2015

Item # 63224 (LH) 63225 (RH)

SINGLE THRESHOLD ACRYLIC SHOWER BASE END DRAIN LOW PROFILE

48" x 32" x 3"

3" = threshold height not including tiling flange.



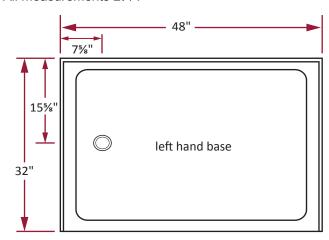
Note: Left-Hand base shown but may not be exactly as pictured.

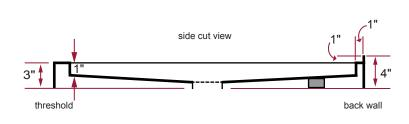
PRODUCT SPECIFICATIONS

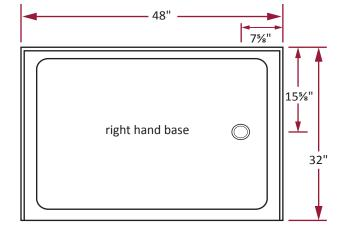
- High gloss acrylic backed with fibreglass and reinforced with wood.
- Leveling feet included.
- · Designed for alcove installations.
- Shower base is trimmed to fit a 48-inch x 32-inch rough opening.
- 1-inch high integral tiling flange.
- · Available in white.
- Standard 3%" shower drain opening.
- Shower drains sold separately:
 - Item # 03001 White
 - Item # 03004 Chrome
 - Item # 03003 Brushed Nickel
- 1 year limited manufacturer's warranty included.

DIMENSIONS

- · Diagrams not to scale.
- All measurements ±½".









In keeping with our policy of continuing product improvement, Acri-Tec Industries Corp. reserves the right to change product specifications without notice.