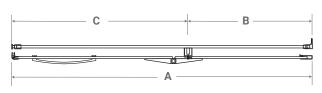
### ACRITEC

## DOORS: SHOWERS & BATHS, ALCOVE DOOR, SINGLE THRESHOLD CORTEZ - HINGED DOOR

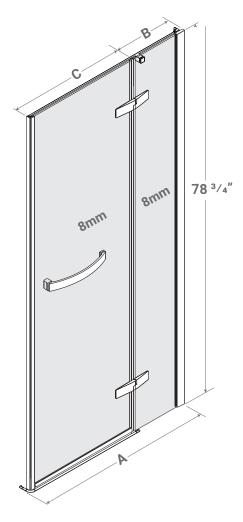




# DOORS: SHOWERS & BATHS, ALCOVE DOOR, SINGLE THRESHOLD CORTEZ - HINGED DOOR LH DOOR



\*LEFT-HAND CONFIGURATION SHOWN



#### **LEFT-HAND DOOR**

PART #	A NOMINAL DIMENSIONS	B FIXED PANEL	C DOOR PANEL	A ACTUAL
51603.S42LH	42"	14"	23 5/8"	39 <sup>3</sup> / <sub>4</sub> " - 40 <sup>1</sup> / <sub>8</sub> "
51603.S48LH	48"	20"	23 5/8"	45 <sup>3</sup> / <sub>4</sub> "- 46 <sup>1</sup> / <sub>8</sub> "
51613.S60LH	60"	28"	27 <sup>1</sup> / <sub>2</sub> "	57 <sup>3</sup> / <sub>4</sub> "- 58 <sup>1</sup> / <sub>8</sub> "
51613.S66LH	66"	34"	27 <sup>1</sup> / <sub>2</sub> "	63 <sup>3</sup> / <sub>4</sub> "- 64 <sup>1</sup> / <sub>8</sub> "

<sup>\*</sup>MEASUREMENTS RELATE TO MATCHING SHOWERBASE SIZES AT ROUGH IN STAGE (PRE-FINISHING)

REV. 4/ 25/ 2018

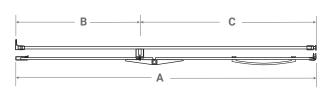
In keeping with our policy of continuing improvement, Acri-tec industries Corp. reserves the right to change product specifications without notice.

<sup>\*</sup>Drawings are not to scale

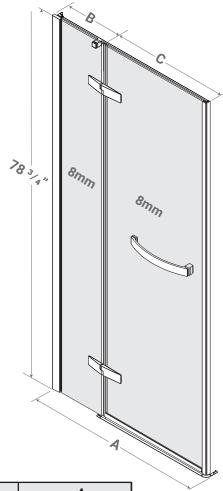
<sup>\*</sup>All measurements are  $\pm ^{1}/_{4}$ "



# DOORS: SHOWERS & BATHS, ALCOVE DOOR, SINGLE THRESHOLD CORTEZ - HINGED DOOR RH DOOR



\*RIGHT-HAND CONFIGURATION SHOWN



#### **RIGHT-HAND DOOR**

PART #	A NOMINAL DIMENSIONS	D FIXED PANEL	C DOOR PANEL	A ACTUAL
51606.S42RH	42"	14"	23 5/8"	39 <sup>3</sup> / <sub>4</sub> " - 40 <sup>1</sup> / <sub>8</sub> "
51606.S48RH	48"	20"	23 5/8"	45 <sup>3</sup> / <sub>4</sub> "- 46 <sup>1</sup> / <sub>8</sub> "
51616.S60RH	60"	28"	27 <sup>1</sup> / <sub>2</sub> "	57 <sup>3</sup> / <sub>4</sub> "- 58 <sup>1</sup> / <sub>8</sub> "
51616.S66RH	66"	34"	27 1/2"	63 <sup>3</sup> / <sub>4</sub> "- 64 <sup>1</sup> / <sub>8</sub> "

 $<sup>{}^{\</sup>star}\text{MEASUREMENTS RELATE TO MATCHING SHOWERBASE SIZES AT ROUGH IN STAGE (PRE-FINISHING)}$ 

REV. 4/ 25/ 2018

In keeping with our policy of continuing improvement, Acri-tec industries Corp. reserves the right to change product specifications without notice.

<sup>\*</sup>Drawings are not to scale

<sup>\*</sup>All measurements are  $\pm ^{1}/_{4}$ "

### ACRITEC

#### DOORS: SHOWERS & BATHS, ALCOVE DOOR, SINGLE THRESHOLD ORTEZ - HINGED DOOR

#### PRODUCT SPECIFICATIONS

- · Tempered glass with easy cleaning protective coating.
- Stainless steel (INOX) hardware for improved durability.
- Die-cast aluminum handle, with a polished chrome finish.
- Tempered 8mm door, side and return panels.
- · Plated brass rising hinges for assited closing.
- Body sprayer compatible.
- 1 Year limited manufacturer's warranty included.

#### **DESIGN FEATURES**

- · Translucent full length seals.
- · Easy adjustment door system.
- · Semi-frameless design.
- Extra tall, 78 <sup>3</sup>/<sub>4</sub>" for increased entry height.







8MM GLASS



WETROOM COMPATIBLE



CORROSION RESISTANT





ADJUSTABLE PROFILES