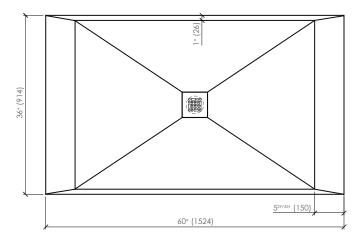
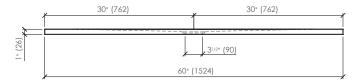




kg)

DIMENSIONS AND WEIGHT





Approximate measurements. The manufacturer accepts 5 mm (0.2") variance. Products and specifications shown are subject to change without notice Please contact AD Waters for any further inquiries, spare parts, etc.



MATERIAL

Base: Silexpol® (mix of polyurethane resins, silica and other minerals).

Drain cover: Stainless steel, lacquered to match color of the base (brushed stainless steel finish optional).


TEXTURE

Slate.

COLORS In stock:







Wenge 33T Grey 31T Off white 0T Cream 18T Cement 37T Cappuccino 36T

INCLUDED

- · Shower base.
- · Drain cover.
- · Tile flange (includes 2 long sides and 1 short side).
- · Adhesive tape for sealing flange at the corners.
- · Installation instructions and owner's manual.
- · Packaged in a triplex carton box with a wood frame.

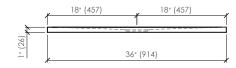
RECOMMENDED DRAINS (not included)

- For 2" drain connection:
- · Sioux Chief: 825-2 PVC
- · Oatey: 42049 PVC
- · Oatey: 42150 BRASS · Eastman: 15303 - PVC
- · OS&B SD35-CP ABS · OS&B SD5135-CP - PVC · OS&B SD22 - BRASS

· Zurn: FD2275

FEATURES

- · Non slip finish: class III (Method of analysis:
- UNE-ENV 12633:2003). · Nanobath: Bacteriostatic and fungistatic.
- · Base can be cut on-site to accomodate room's architecture and measurements.
- · Metalface: Extra coating to improve hardness and strength of shower base finish.
- · Installation above floor or flush with the floor.
- · Totally flat at the bottom.
- · 100% waterproof, no membrane required.
- · Easy installation using silicone/caulk or polyurethane adhesive.



www.fiora.us Distributed by AD Waters 1-800-660-4992 (Toronto) | 1-855-943-2782 (USA) 1-888-941-4411 (Vancouver) 1-800-867-8484 (Montreal)