# 

# Specifications

# Buy it for looks. Buy it for life.®

#### There is more than 1 version of this model. Page down to identify the version you have.

#### DESCRIPTION

- Metal construction with various finishes identified by suffix
- Pullout spray with 59" braided hose
  Flexible supplies with 3/8" compression fittings

# • Flexible supp

- Lever style handle
- Temperature controlled by 100° arc of handle travel
- Spout rotation is 120°
- Operates with less than 5lbs. of force
- Operates in stream or spray mode in the pullout or retracted position

#### FLOW

Flow is limited to 1.5 gpm (5.7 L/min) at 60 psi

## CARTRIDGE

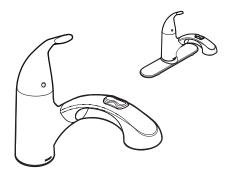
• 1255™ Duralast™ cartridge

# STANDARDS

- Third party certified to IAPMO Green, ASME A112.18.1/CSA B-125.1 and all applicable requirements referenced therein including NSF 61/9
- Meets CalGreen and Georgia SB370 requirements
- Contains no more than 0.25% weighted average lead content
   Complies with California Proposition 65 and with the Federal Safe Drinking Water Act
- The backflow protection system in the device consists of two independently
  operating check valves, a primary and a secondary which prevent backflow
- ADA 🛃 for lever handle

# WARRANTY

- Lifetime limited warranty against leaks, drips and finish defects to the original consumer purchaser
- 5 year warranty if used in commercial installations

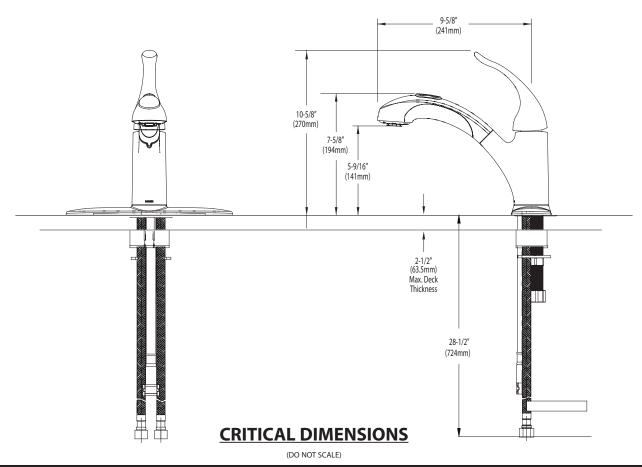


# Integra® Single Control Kitchen Faucet

# Models: 67315 series

**NOTE:** DESIGNED TO INSTALL THRU 1 OR 3 HOLES 1-1/2" (38mm) DIA.







# Specifications

## DESCRIPTION

- · Metal construction with chrome plated or brushed chrome finish
- Hydrolock<sup>™</sup> quick connect installation
- Pullout spray with 59" braided hose
- 1/2" IPS connections will accept standard ball nose connection for 3/8" tubing

## OPERATION

- Lever style handle
- Temperature controlled by 180° arc of handle travel
- Spout rotation is 120°
- Operates with less than 5lbs. of force
- Operates in stream or spray mode in the pullout or retracted position

#### FLOW

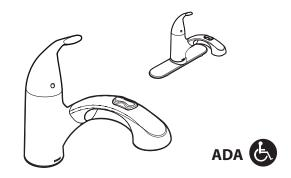
- Aerator is limited to 2.2 gpm (8.3 L/min) at 60 psi
  CARTRIDGE
- 1225 cartridge design
- Engineered polymers, nonferrous and stainless steel materials

## **STANDARDS**

- Third party certified to CSA B-125, ASME A112.18.1M, NSF 61 Section 9, California Proposition 65, ANSI A117.1 and all applicable requirements referenced therein
- The backflow protection system in this device consists of two independently operating check valves, a primary and a secondary which prevent backflow.

#### WARRANTY

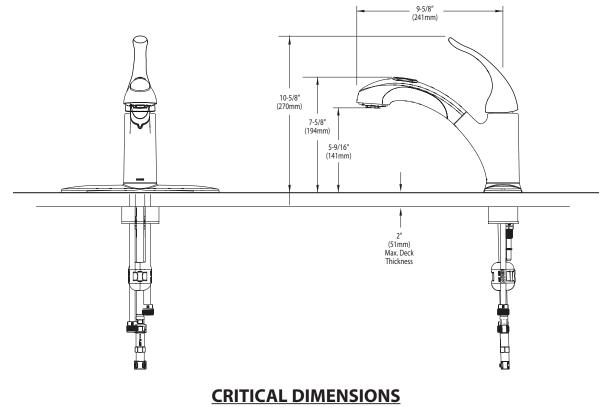
- Lifetime limited warranty against leaks, drips and finish defects to the original consumer purchaser
- 5 year warranty if used in commercial installations



# Single Control Kitchen Faucet Models:

Models: 67315C, 67315SL

**NOTE:** DESIGNED TO INSTALL THRU 1 OR 3 HOLES 1-1/4" (32mm) MIN. DIA.



# FOR MORE INFORMATION CALL: 1-800-BUY-MOEN www.moen.com