

# Specifications

## **PRODUCT DESCRIPTION**

- Battery powered, sensor activated, exposed water closet flushometer retrofit
- Brass construction with chrome plated finish
- Chloramine resistant seals
- 1-½" tailpiece nut assembly
- Intended for use with bowls with matching flow rates as specified by the fixture manufacturer

### **OPERATION**

- Self-cleaning Accuset<sup>™</sup> piston flush technology
- Mechanical override
- Adjustable infrared sensor range
- Four (4) Alkaline AA batteries included
- Battery life: Up to 8 years\*
- Low battery indicator light
- Optional 24 hour Sentinel Flush (Factory setting is off)
- Operating Pressure Range: 20-125psi

#### **FLOW RATE**

#### Closet

- 8310SR35 (3.5gpf/13.2Lpf)
- 8310R16 (1.6gpf/6.0Lpf)
- 8310RDF16 (1.0/1.6gpf 3.8/6.0Lpf) 1.0gpf up to 60 seconds/1.6gpf after 60 seconds
- 8310SR128 (1.28gpf/4.8Lpf) WaterSense® certified

#### Urinal

- 8312R10 (1.0gpf/3.8Lpf)
- 8312SR05 (0.5gpf/1.9Lpf) WaterSense<sup>®</sup> certified
- 8312SR125 (0.125 gpf/0.5Lpf) WaterSense® certified

## **STOP VALVE**

• Adjustable installation (left or right connection)

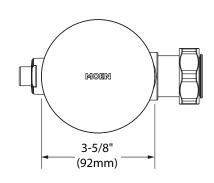
## **STANDARDS**

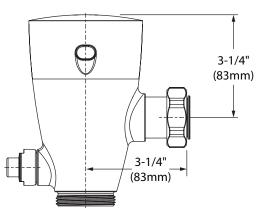
- Third party certified by IAPMO and CSA to meet ASME A112.19.2M and all applicable requirements referenced therein and complies with requirements of ASSE 1037
- BAA
- ADA

## WARRANTY

· Warranted for 5 years against material or manufacturing defects

\*Typical alkaline battery life at 130 uses per day is about 8 years





## **CRITICAL DIMENSIONS**

(DO NOT SCALE)



## M•POWER™ Battery Powered Sensor Exposed Style Retrofit Flush Valve

**Models**: 8310SR35, 8310R16, 8310RDF16, 8310SR128, 8312R10, 8312SR05, 8312SR125



0/19/2016 SPC11282 5000(02:5258 Selvared 01

# **MOEN**°

## COMMERCIAL

## **PRODUCT DESCRIPTION**

#### Brass construction w/chrome plated finish **OPERATION**

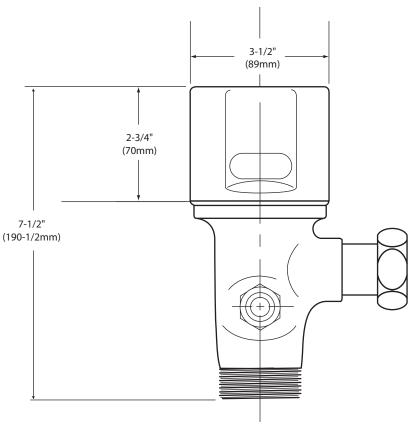
- Adjustable sensor eyes
- Battery powered (4) standard AA (included) Average battery life 250,000 cycles
- •
- Self-diagnostic electronics
- Piston flushing mechanism Self cleaning filter system
- Low battery indicator light
- **FLOW**
- Operating pressures 10 to 125 psi 1.6 gpf (gallons per flush)
- 24 hour sentinel flush
- Manual override button

## **STANDARDS**

- Third party certified by IAPMO and CSA to meet ASME A112.19.2M and all applicable requirements referenced therein and complies with requirements of ASSE 1037
- ADA ( •

## WARRANTY

Warranted for 5 years against material or manufacture defects.



## **CRITICAL DIMENSIONS**

(DO NOT SCALE)

## Specifications



**Battery Powered Retro-Fit Closet Flush Valve** 

Model: 8310R16