

# **Specifications**

#### PRODUCT DESCRIPTION

- Battery powered, sensor activated, exposed water closet flushometer with brass angle stop valve
- Brass construction with chrome plated finish
- Chloramine resistant seals
- 1" IPS inlet supply
- 1-1/2" top spud
- High back pressure vacuum breaker
- Intended for use with floor mounted or wall hung top spud bowls with matching flow rates as specified by the fixture manufacturer

#### **OPERATION**

- Self-cleaning Accuset<sup>™</sup> piston flush technology
- Mechanical override
- Adjustable infrared sensor range from 17" to 36"
- Four (4) Alkaline AA batteries included
- Battery life: up to 8 years\*
- Low battery indicator light
- Optional 24 hour Sentinel Flush (Factory setting is off)
- Operating Pressure Range: 20-125psi
- Vandal resistant angle stop and double o-ring connections

#### **FLOW RATE**

- 8310S35 (3.5gpf/13.2Lpf)
- 8310 (1.6qpf/6.0Lpf)
- 8310DF16 (1.0/1.6gpf 3.8/6.0Lpf) 1.0gpf up to 60 seconds/1.6gpf after 60 seconds
- 8311 (1.28gpf/4.8Lpf) WaterSense®

#### **STOP VALVE**

- All metal 1" IPS vandal resistant angle stop with double o-ring connection
- Adjustable installation (left or right connection)

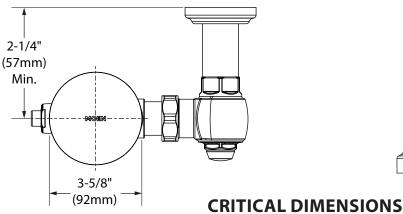
#### **STANDARDS**

- Third party certified by IAPMO and CSA to meet ASME A112.19.2M and all applicable requirements referenced therein and complies with requirements of ASSE 1037
- BAA
- ADA 🖶

### WARRANTY

Warranted for 5 years against material or manufacturing defects

\*Typical alkaline battery life at 130 uses per day is about 8 years





(DO NOT SCALE)

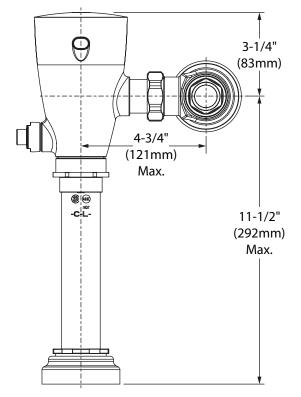


**M•POWER™ Exposed, Battery Powered, Sensor Activated Closet Flush Valve** 

Models: 8310S35, 8310, 8310DF16, 8311







FOR MORE INFORMATION CALL: 1-800-BUY-MOEN

www.moen.com



# Specifications

#### PRODUCT DESCRIPTION

- Brass construction w/chrome plated finish
- 1" IPS supply
- 1-1/2" top spud **OPERATION**

- Adjustable sensor eyes
- Battery powered (4) standard AA (included) Average battery life 250,000 cycles
- Self-diagnostic electronics
- Piston flushing mechanism
- Self cleaning filter system
- Low battery indicator light

#### **FLOW**

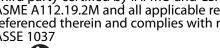
- Operating pressures 10 to 125 psi 1.28 gpf/4.8Lpf (gallons per flush)
- 24 hour sentinel flush
- Manual override button

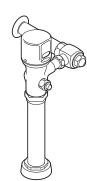
#### VALVE

- 1" IPS angle stop (vandal resistant)
- Adjustable installation (left or right connection)

### **STANDARDS**

Third party certified by IAPMO and CSA to meet ASME A112.19.2M and all applicable requirements referenced therein and complies with requirements of **ASSE 1037** 





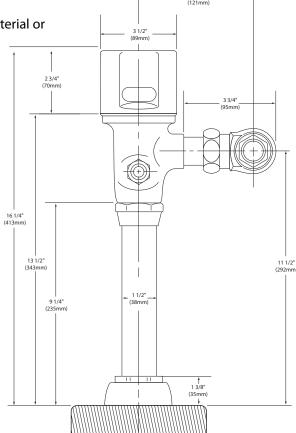
1-1/2 " Battery Powered Exposed Style **Closet Flush Valve** 

Model: 8311



#### WARRANTY

Warranted for 5 years against material or manufacture defects.



## **CRITICAL DIMENSIONS**

(DO NOT SCALE)