

Buy it for looks. Buy it for life.®

There is more than 1 version of this model Page down to identify the version you have

DESCRIPTION

- Metal construction with various finishes identified by suffix
- Installed on 6" (152mm) to 16" (406mm) centers
- 1/2" IPS connections
- Diverter valve includes an integral vacuum breaker
- Includes metal pop-up type waste assembly
- Includes hot and cold indicators

OPERATION

- Lever style handles
- Hot side counterclockwise to open (clockwise to close)
- Cold side clockwise to open (counterclockwise to close)
- Water flow is diverted by turning the knob counterclockwise for fill and clockwise for rosetta spray

CARTRIDGE

- 116719 diverter cartridge
- 1234 cartridge design for hot and cold valves
- · Nonmetallic and stainless steel material

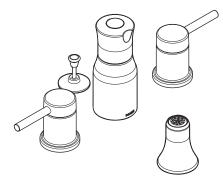
STANDARDS

- Third party certifzied to ASME A112.18.1/CSA B125.1 and all applicable requirements referenced therein
- ADA for lever handles

WARRANTY

- Lifetime limited warranty against leaks, drips and finish defects to the original consumer purchaser
- 5 year warranty if used in commercial installations

Specifications

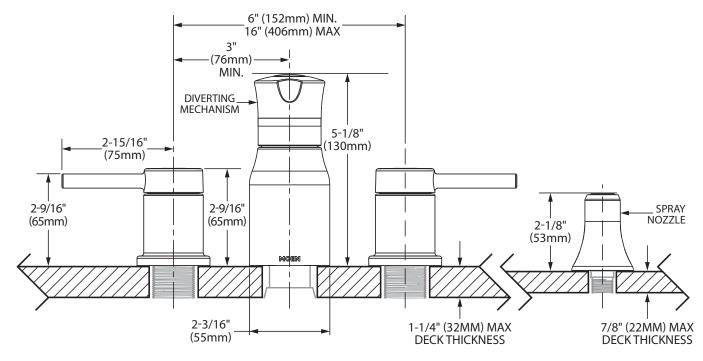


ALIGN™ Two Handle Bidet with Metal Waste Assembly

Models: T5191 Series Valve: 9265

NOTE: Minimum Diameter Holes for Installation

Diverter Valve - 1-1/8" (29mm) Handle Valves - 1-1/8" (29mm) Spray Nozzle - 5/8" (16mm) Lift Rod Escutcheon - 1/2" (13mm)





CRITICAL DIMENSIONS

(DO NOT SCALE)

FOR MORE INFORMATION CALL: 1-800-BUY-MOEN

www.moen.com



Buy it for looks. Buy it for life.®

DESCRIPTION

- Metal construction with various finishes identified by suffix
- Installed on 6" (152mm) to 16" (406mm) centers
- 1/2" IPS connections will accept standard ball nose connection for 3/8" tubing
- Diverter valve includes an integral vacuum breaker
- Includes metal pop-up type waste assembly
- Includes hot and cold indicators

OPERATION

- Lever style handles, 180° rotation
- Hot side counterclockwise to open (clockwise to close)
- Cold side clockwise to open (counterclockwise to close)
- Water flow is diverted by turning the knob counterclockwise for fill and clockwise for rosetta spray

CARTRIDGE

- 94831 diverter cartridge
- 1224 cartridge design for hot and cold valves
- Nonmetallic and stainless steel material

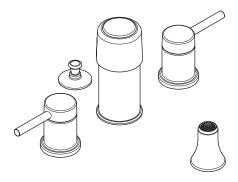
STANDARDS

 Third party certified to ASME A112.18.1/CSA B125.1 and all applicable requirements referenced therein

WARRANTY

- Lifetime limited warranty against leaks, drips and finish defects to the original consumer purchaser
- 5 year warranty if used in commercial installations

Specifications



ALIGN™ Two Handle Bidet with Metal Waste Assembly

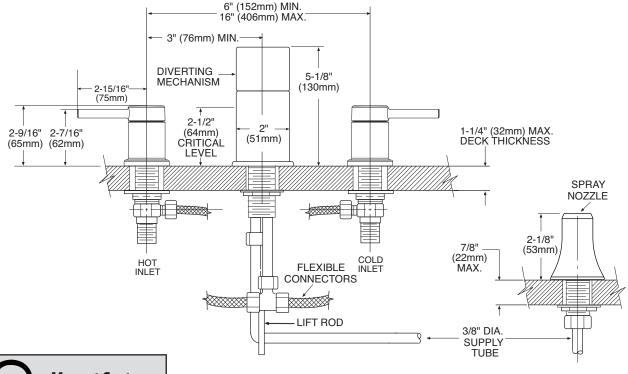
Models: T5191 Series
Valve: 9200

NOTE: The 9200 valve cannot be used with

Non Rim Flush Bidet Fixtures

NOTE: Minimum Diameter Holes for Installation

Diverter Valve - 1" (25mm) Handle Valves - 1-1/8" (29mm) Spray Nozzle - 5/8" (16mm) Lift Rod Escutcheon - 1/2" (13mm)



M•pact System

CRITICAL DIMENSIONS

(DO NOT SCALE)

FOR MORE INFORMATION CALL: 1-800-BUY-MOEN www.moen.com