

Buy it for looks. Buy it for life.®

There is more than 1 version of this model. Page down to identify the version you have.

DESCRIPTION

- Metal construction with finishes identified by suffix
- Installed on 6" (152mm) to 16" (406mm) centers
- 1/2" IPS connections
- Diverter valve includes an integral vacuum breaker
- Includes metal pop-up type waste assembly

OPERATION

- Lever style handles
- Hot side counterclockwise to open (clockwise to close)
- Cold side clockwise to open (counterclockwise to close)
- Water flow is diverted by turning the knob clockwise for rim fill and counterclockwise for rosetta spray

CARTRIDGE

- 116719 diverter cartridge
- 1234 cartridge design for hot and cold valves
- Nonmetallic and stainless steel material

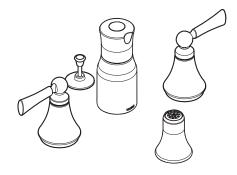
STANDARDS

- Third party certified to meet ASME A112.18/CSA B-125.1 and all requirements referenced therein
- ADA for lever handles

WARRANTY

- Limited Lifetime warranty against leaks, drips and finish defects to the original consumer purchaser
- 5 year warranty if used in commercial installations

Specifications



WYNFORD™ Two Handle Bidet with Metal Waste Assembly

Models: T5245 series (lever handle)

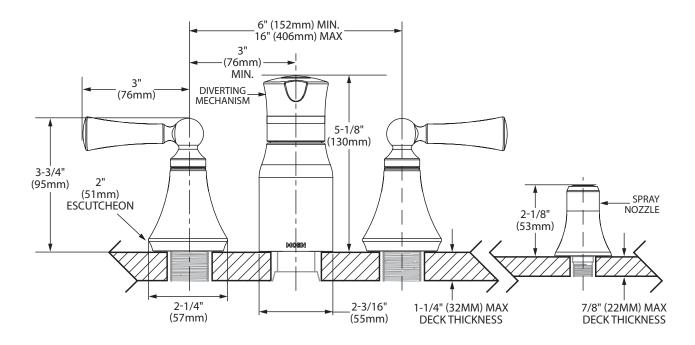
Valve: 9200

NOTE: Can not be used with Non Rim

Flush Bidet Fixtures

NOTE: Minimum Diameter Holes for Installation

Diverter Valve - 1-1/8" (29mm) Handle Valves - 1-1/8" (29mm) Spray Nozzle - 5/8" (16mm) Lift Rod Escutcheon - 1/2" (13mm)



CRITICAL DIMENSIONS

(DO NOT SCALE)

FOR MORE INFORMATION CALL: 1-800-BUY-MOEN www.moen.com

01/16/2019 SPC1446 50/00/0348644



Buy it for looks. Buy it for life.®

DESCRIPTION

- Metal construction with finishes identified by suffix
- Installed on 6" (152mm) to 16" (406mm) centers
- 1/2" IPS connections
- Diverter valve includes an integral vacuum breaker
- Includes metal pop-up type waste assembly

OPERATION

- Lever style handles
- Hot side counterclockwise to open (clockwise to close)
- Cold side clockwise to open (counterclockwise to close)
- Water flow is diverted by turning the knob clockwise for rim fill and counterclockwise for rosetta spray

CARTRIDGE

- 94831 diverter cartridge
- · 1224 cartridge design for hot and cold valves
- Nonmetallic and stainless steel material

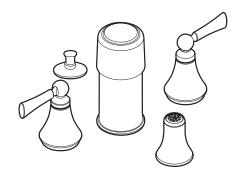
STANDARDS

- Third party certified to meet ASME A112.18/CSA B-125.1 and all requirements referenced therein
- ADA **b** for lever handles

WARRANTY

- Limited Lifetime warranty against leaks, drips and finish defects to the original consumer purchaser
- 5 year warranty if used in commercial installations

Specifications



WYNFORD™ Two Handle Bidet with Metal Waste Assembly

Models: T5245 series (lever handle)

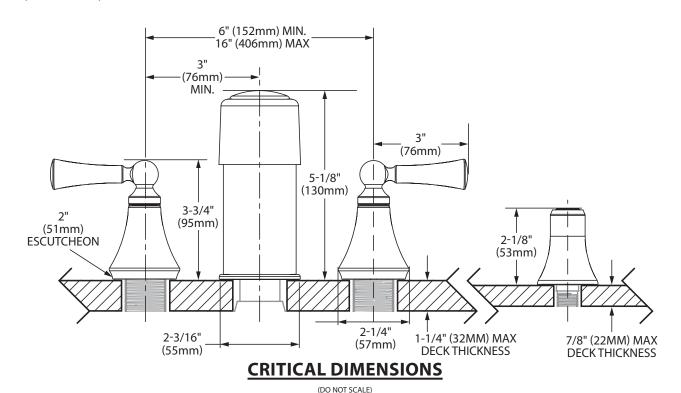
Valve: 9200

NOTE: Can not be used with Non Rim

Flush Bidet Fixtures

NOTE: Minimum Diameter Holes for Installation

Diverter Valve - 1-1/8" (29mm) Handle Valves - 1-1/8" (29mm) Spray Nozzle - 5/8" (16mm) Lift Rod Escutcheon - 1/2" (13mm)



FOR MORE INFORMATION CALL: 1-800-BUY-MOEN

www.moen.com