150625

THE **Rubinet** FAUCET COMPANY

ASSEMBLY INSTRUCTION

3GRTL or Q

FLOOR MOUNT TUB FILLER WITH HAND HELD SHOWER



3GRTL



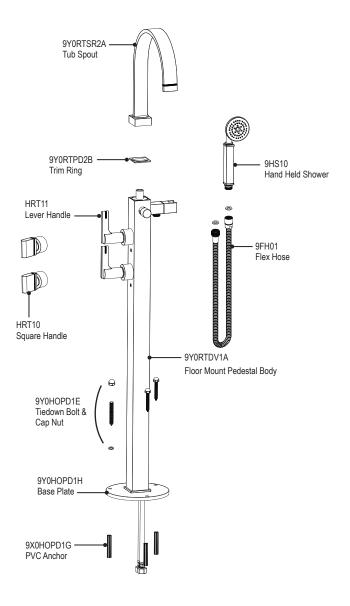
3GRTQ

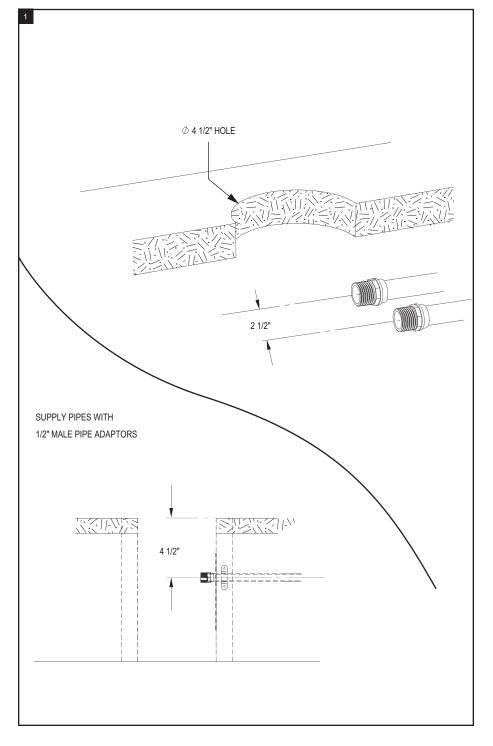
REMOVAL OF FIXTURE:

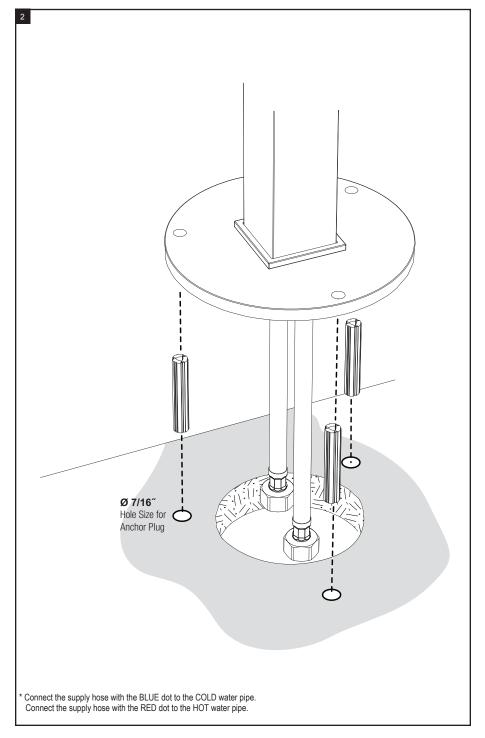
Always turn the water supply off before removing the existing fixture or disassembling a valve. Open both handles to relieve water pressure and to ensure that the water has been successfully turned off.

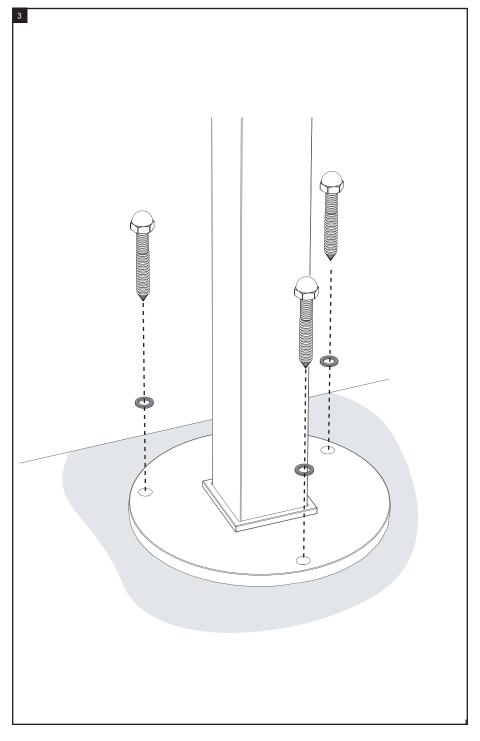
CARE OF FIXTURE:

The use of warm water and a soft cloth is all that is required to clean Rubinet products. The patina of our living finishes (Oil Rubbed Bronze & Tuscan Brass) will change as a result of normal use. Applying Mineral Oil on occasion will create a softer look, subtle color changes and character.

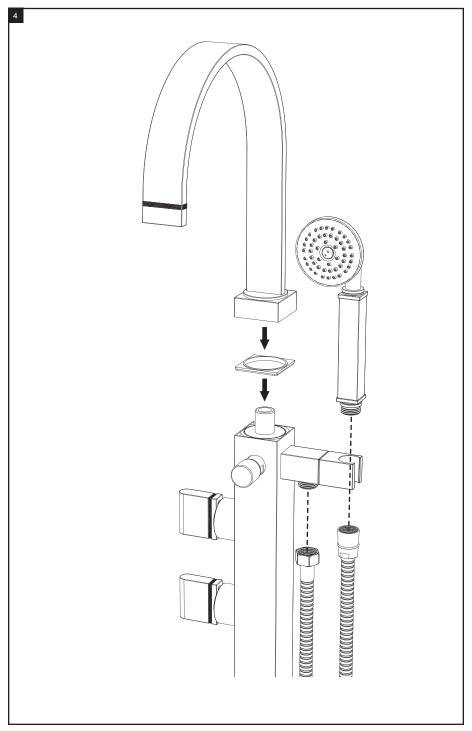


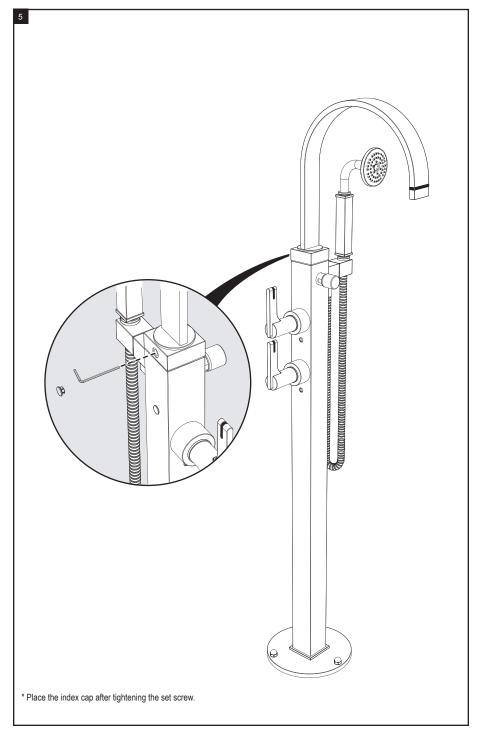






FLOOR MOUNT TUB FILLER WITH HAND HELD SHOWER



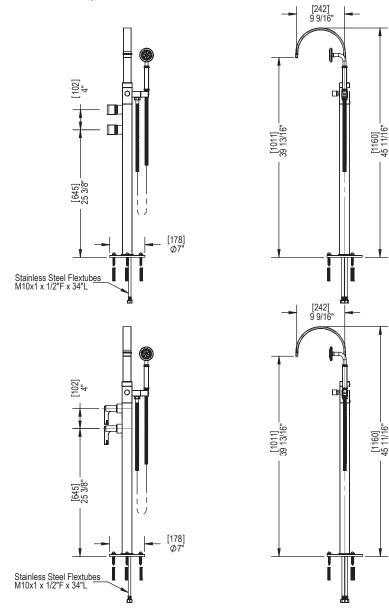


FEATURES:

- Brass construction with choice of 21 finishes
- Quarter Turn Ceramic Disk Cartridges
- Flow Rate:

Tub Filler: Full Flow

Hand Shower: Limited to 2.5 gpm



CONTACT US:

If you need assistance with installation, replacement parts or have any questions regarding your Rubinet product, please call a Customer Service representative at: 905-851-6781 toll free 1-800-461-5901 or visit **www.rubinet.com**