

CODE NUMBER

3315189BT

DESCRIPTION

4" Trim Plate, Battery Power Supply, Below Deck Thermostatic Mixing Valve, Polished Chrome Finish, 2.2 gpm, Laminar Spray, Infrared Sensor, Smart Faucet, Optima® Battery-Powered Deck-Mounted Gooseneck Body Faucet.

DETAILS

• Flow Rate: 2.2 gpm (8 Lpm) (2.2GPM)

• Spray Type: Laminar (LAM) Spout Type: Surgical Bend (S) Sensor Type: Infrared (IR) • Mounting Type: Single Hole • Trim Plate: 4" (102mm) (4) • Power Supply: Battery (BAT)

• Temperature Mixer: Below Deck Thermostatic Mixing Valve (BDT)

• Finish: Polished Chrome (CP) • Factory Default Timeout: 30s • Factory Default GPC: 1.1

FEATURES

Commercial Grade Faucet, ADA Compliant, Cast Brass Spout, Quick Connect Fittings, Integrated Water Shut-off, Wireless Settings Adjustment, On-demand or Metered activation, Hygienic Line Flush, Water Usage and Battery Strength Reporting, Self-adapting Sensor

ELECTRICAL SPECIFICATIONS

• Battery Life: 3 years 8,000 cycles/month Optional power harvesting significantly extends service life

• Self-Adjustment Range: 0" (0mm) • Sensor Range: 0" (0mm)

• Timeout Adjustment Settings: 30s

POWER SUPPLY OPTIONS

6VDC Plug Adapter (sold separately)*

6VDC Ganged Adapter Kit (up to 6 units)(sold separately)*

• 24VAC Box Transformer (up to 3 units)(sold separately)*

Optional Turbine Energy Harvesting

* when converting units to hardwired with battery back-up

VIDEOS

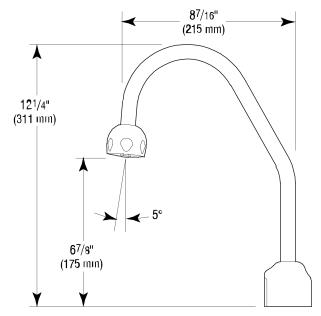
Optima Faucet App

Sloan Optima Below Deck Faucet

DOWNLOADS

- Optima Smart Faucet Below Deck Installation Instructions
- Faucet Spray Heads Repair and Maintenance Guide
- ETF-700/700-S and EBF-750/750-S Below Deck Repair and Maintenance Guide
- Additional Downloads





COMPLIANCES & CERTIFICATIONS



UPC Low Lead Compliant)





(ADA Compliant, ASME A112.18.1 Compliant, cUPC Certified,

cUPC Low Lead Compliant, Proposition 65, TAS, UPC Certified,









Faucet shall include cast brass body, quick-connect fittings, twist-off/shut-off solenoid assembly, removable battery cartridge, flexible power supply and allow adjustment of settings wirelessly via Apple or Android smartphones.

NOTES

All information contained within this document subject to change without notice.



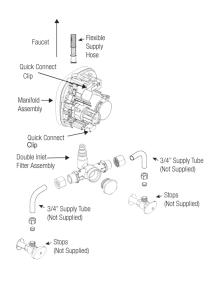
Looking for other variations of the EBF-750 product? View the general spec sheet with all options.

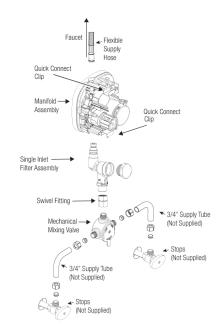
Find a matching soap dispenser for this faucet. Find a compatible sink for this faucet.

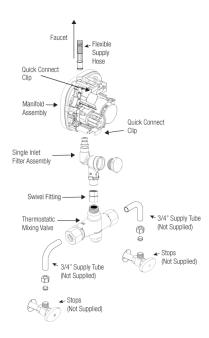
WARRANTY

3 Year

ROUGH-IN







Double Inlet Filter Fitting

Single Inlet Filter Fitting Kit with Below Deck Manual Mixing Valve (BDM)

Single Inlet Filter Fitting Kit with Below Deck Thermostatic Mixing Valve (BDT)

Phone: 800.982.5839 • Fax: 800.447.8329 • sloan.com